


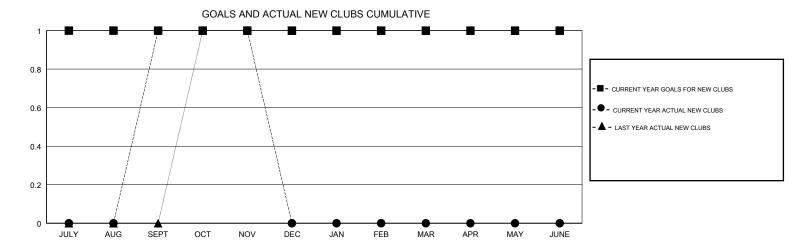
## MONTHLY MEMBERSHIP PROGRESS REPORT

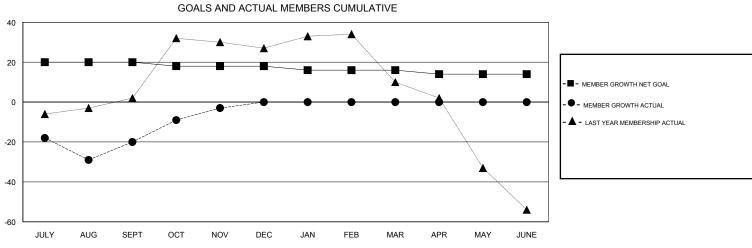
District 26 M3

Results as of: 11/30/2017



## JOE AL PICONE **LOCATION MISSOURI GMT CA** Clubs Members RESULTS FOR 2017-2018 RESULTS FOR 2017-2018 NEW CLUB GOAL NEW CLUBS DROPPED CLUBS MEMBER GROWTH NET MEMBER GROWTH DROPPED QUARTER QUARTER GOAL ACTUAL MEMBERS ACTUAL (including transfers) 0 20 31 49 JULY/AUG/SEPT JULY/AUG/SEPT 0 -2 28 8 OCT/NOV/DEC OCT/NOV/DEC 0 0 0 -2 0 0 JAN/FEB/MAR JAN/FEB/MAR 0 0 0 -2 0 0 APR/MAY/JUNE APR/MAY/JUNE





| DROPPED CLUBS: 0  DROPPED MEMBERS |         | 14 CLUBS OF 59 ADDED 1 OR MORE<br>NEW MEMBERS | GENDER DISTRIBU  MALE  FEMALE  Women Percentage Fisca | 1,030 (76.64%)<br>314 (23.36%) |     |
|-----------------------------------|---------|---|---|--------------------------------|-----|
| DECEASED                          | 5       | CLICK HERE FOR CUMULATIVE  MEMBERSHIP DATA    | TOTAL FAMILY UNIT MEMBERS                             |                                | 138 |
| CLUB CANCELLED OTHER              | 0<br>52 |   | FAMILY MEMBERS PAYING HALF                            |                                | 71  |
| TOTAL                             | 57      |   | DUES  |                                |     |